

Route description Belgian Welding Institute (BWI) Location: Zwijnaarde



Address (Please do not insert this address on your GPS, but use

the coordinates) Belgian Welding Institute (BWI) Technologiepark-Zwijnaarde 48 9052 Zwijnaarde tel. +32 (0)9 292 14 00 <u>Opening hours reception</u>: 8.00 to 12.00 am and 1.00 to 5.00 pm

Delivery address

GPS-coordinates (deliveries): N(orth): 51°00'31.1"

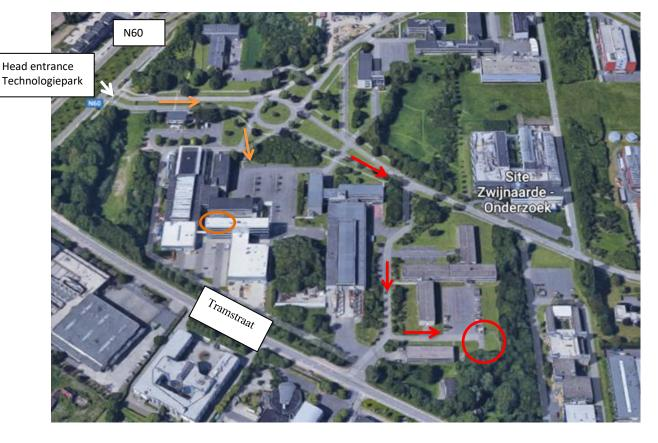
N(orth): 51° 00' 35"

E(ast): 03° 42' 25"

E(ast): 3°42'34.3"

GPS-coordinates (visitors - parking):

Belgian Welding Institute (BWI) Tech Lane Ghent Science Park | Campus A – zone A4c Technologiepark-Zwijnaarde 66 9052 Zwijnaarde Opening hours warehouse: 8.00 to 12.00 am and 1.00 to 4.00 pm



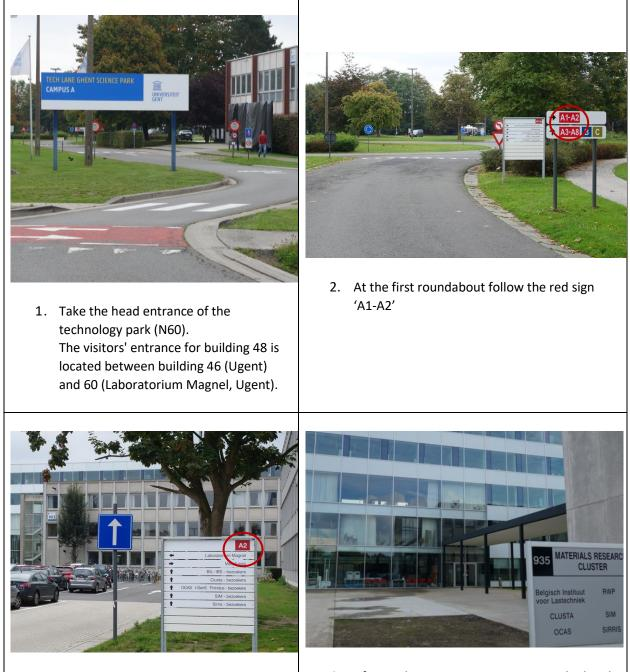
Office / warehouse



Route description Belgian Welding Institute (BWI) Location: Zwijnaarde



Office (Technologiepark-Zwijnaarde 48):



- 3. Follow the red sign 'A2' tot the visitors parking
- 4. After parking your car you can go to the head entrance of the building



Route description Belgian Welding Institute (BWI) Location: Zwijnaarde



Warehouse (Technologiepark-Zwijnaarde 66):





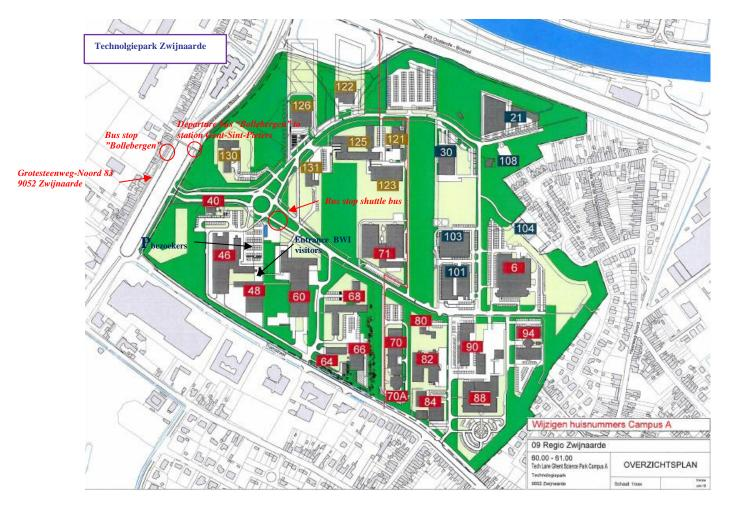


You are coming by public transport (Airport/train/bus)?

- **Train Brussels National Airport to station Gent-Sint-Pieters** Timetable: <u>www.railtime.be</u> (50-80 min travelling time)
- Train station Gent-Sint-Pieters to BWI
 - Bus (public):
 - Platform 6: bus 70 (Zwijnaarde) or 71 (Nazareth) or 72 (Merelbeke). There is a bus almost every 20 minutes, see <u>www.delijn.be</u>.
 - Get off at stop 'Bollebergen' (this is the first stop after the large viaduct over the canal and motorway).
 - > Then follow the green arrows on the map below.

• Shuttle-bus (Keolis):

- Visitors BWI can get on by stating that you are a BWI visitor
- More info on <u>http://www.techlane.be/park-services/shuttle-services/</u>







You want to stay the night?

Information on hotel accommodations can be found on <u>https://visit.gent.be/en/accommodation</u>